







MATTE WHITE



FEATURES

With a classic look that never goes out of style, build an office that will stand the test of time in form and function. All components are imported from Europe. Each material is tested before it arrives to certify that it is environmentally friendly & safe.

FLUTED EDGES



HANDLE OPTIONS



SATIN NICKEL
AVAILABLE ON ALL PRODUCTS



BLACK
CAN BE PURCHASED SEPARATELY

GROMMET



Grommets for data & power are provided in hardware boxes for all desk surfaces, returns, bridges, & credenzas.

- All pieces are available in 5 finishes: Matte White, Samoa Gray, Espresso, Mahogany & Walnut.
- 1" thick 3-ply balanced panels of particle board on all tops, side panels & cases.
- Finish is premium grade thermally infused melamine.
- Fluted 3mm edge banding on all furniture tops at no additional cost for a better quality look and feel.
- Wide variety of configuration



ALL STORAGE IS LOCKABLE. SPECIFIC KEYING OPTIONS AVAILABLE.









- Available in 48", 60", 66" & 71" widths with depths of 24", 30" and 36".
- Bowfront or Rectangular front options.
- Multiple pedestal options to accommodate your individual storage needs.
- Desk shell or credenza options available to be used as a building block for more elaborate desk configurations.
- All storage keyed alike unless specific keying option requested.

PEDESTAL OPTIONS



- 11 BOX BOX FILE PEDESTAL
- 02 FILE FILE PEDESTAL
- 03 BOX FILE MOBILE PEDESTAL
- 04 BOX FILE PEDESTAL





L-SHAPED DESK



- Our most popular desk which will be in style for years to come.
- Bowfront or Rectangular front options.
- Glass Hutch, Wood Door Hutch, or Open Hutch options.
- Lateral File and Multi-File Lateral File options.
- Multiple pedestal options to accommodate your individual storage needs.
- All storage keyed alike unless specific keying option requested.
- Add a D-Top desk for more surface area.
- Non-handed returns.

FILE OPTIONS







04



05



- O1 D-TOP DESK
- 02 LATERAL FILE
- 03 HUTCH WITH GLASS DOORS
- 04 HUTCH WITH WOOD DOORS
- 05 MULTI-FILE

KAI COLLECTION U-SHAPED DESK

U-SHAPED DESK



- Maximum storage and style with a multitude of configurations sure to satisfy your needs. Combined with our various storage options, this unit is sure to hit the mark.
- Bowfront or Rectangular front options.
- Glass Hutch, Wood Door Hutch, or Hutch Shell options.
- Non-handed returns.

- Lateral File and Multi-File Lateral File options.
- Multiple pedestal options to accommodate your individual storage needs.
- All storage keyed alike unless specific keying option requested.
- Add a Bow Front Desk for more surface area.

RECEPTION DESK





- With this sleek & simple design, you will impress your customers the moment they walk through the door.
- Lateral File and Multi-File Lateral File options.
- Multiple pedestal options to accommodate your individual storage needs.
- All storage keyed alike unless specific keying option requested.
- Add Rectangular, Bowfront, or Credenza desk components to enhance your presence and increase your work area.
- All reception desks are non-handed.

BUILD IT YOUR WAY









- Available in Round or Racetrack options. Racetrack has extended option.
- Round available in 36", 42" & 48" widths & depths with a height of 29"
- Racetrack available in 71" width & 35.75" depth, 96" width & 42" depth.
- Racetrack available in widths of 120", or 144" with a depth of 48" and height of 29".
- Whether it's a board meeting or a round table discussion, our tables are built to impress.



STORAGE





ALL STORAGE IS LOCKABLE. SPECIFIC KEYING OPTIONS AVAILABLE.

ASSEMBLY REQUIRED. *PEDESTALS & LATERAL FILES ARRIVE ASSEMBLED.

STORAGE





06



- 01 4 SHELF BOOKCASE
- 02 LATERAL FILE + OPEN HUTCH
- 03 3 SHELF BOOKCASE
- 04 2 SHELF BOOKCASE
- 05 HUTCH WITH GLASS DOORS
- 06 HUTCH WITH WOOD DOORS

WORKSURFACES



- Available in five finish options: Walnut, Samoa Gray, Matte White, Mahogany, or Espresso.
- Available in 48", 60" & 72" widths with 24" depth.
- Also available in 60" width & 30" depth.
- Sleek laminate finish gives a quality look & feel.
- Available in Fluted & Non-Fluted edge banding to provide solutions for our iRize height adjustable desk as well as cubicle applications.
- Fluted surfaces have inserts in the bottom.
- Non-fluted surfaces can be used as a tabletop as well.



iRize Collection

HEIGHT ADJUSTABLE DESK



- Fluted Edge tops are available in five finish options: Matte White, Samoa Gray, Mahogany, Espresso, Walnut & Black.
- Bases available in White, Black & Silver.
- Dual-Motor System enables a faster & more stable adjustment.
- Three programmable memory presets.
- •1" thick top made from wood sourced from a sustainable forest.

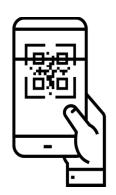
- Enhanced anti-collision feature.
- 2-Stage Column design ensures smooth & precise electric lift ability.
- Ultra silent operation <45dB.
- USB charging port for your devices on certain models including the L-shaped base coming soon.
- Base only option available.



SCAN FOR IRIZE PRODUCT HIGHLIGHTS VIDEO

1. CAMERA 2. AIM 3. TAP









iRize Collection HEIGHT ADJUSTABLE DESK

iRize commercial-grade standing desk was designed with both quality and value in mind. Our ultra-silent dual-motor height-adjustable mechanism is at the top of its class in both design and functionality. Easy to assemble, you'll be enjoying your new desk in no time.

SPECIFICATIONS

• Max. Load Capacity: 220lbs/100kg.

• Speed: 32mm/s

• Power Type: 100V - 240V

• Noise Level Decibel: <50dB

• Stroke: 19.3"/490mm

• Height Range: 27.2"-46.5"/690-1180mm

Recommended Tabletop Dimensions:



iRize Collection

L-SHAPED HEIGHT ADJUSTABLE DESK

With the touch of a button, your whole workspace can go from sitting to standing with the new iRize L-Shaped height adjustable desk. Need to charge your device? The L-Shaped base is equipped with a USB port. No complicated assembly required, this lightweight solution will keep your space both sleek and comfortable.

SPECIFICATIONS

• Max. Load Capacity: 330lbs/150kg.

• Speed: 32mm/s

• Power Type: 100V - 240V

• Noise Level Decibel: <50dB

• Stroke: 19.3"/490mm

• Low Power Standby: <0.5W

• Height Range: 27.2"-46.5"/690-1180mm

Recommended Tabletop Dimensions:

Main Width: 47.2"-78.7"/1200-2000mm



SEVEN BUTTON REMOTE

- 3 Programmable Positions
- Time Reminder
- USB Charging





Kai + iRize HYBRID COLLECTION



No need to sacrifice storage space when you combine iRize height adjustable desk with the Kai collection. Seamlessly blend a healthier lifestyle in while keeping everything you need at arm's reach. Stay organized with matching bookcases, hutches, or pedestals that you can easily access while seated or standing.

FEATURES

- Fluted Edge 1" thick laminate tops are available in five finish options: Matte White, Samoa Gray, Mahogany, Espresso, & Walnut.
- iRize bases available in White, Black & Silver.
- Height Adjusts from 27.2"-46.5"





SEATED POSITION

STANDING POSITION

SEATING 5





DURABLE MESH BACK

LUMBAR SUPPORT

ADJUSTABLE 4D ARMS

SEAT DEPTH ADJUSTMENT


4-STAGE MECHANISMS
WITH TENSION ADJUSTMENT

ALUMINUM BASE





GRAVITY



AVAILABLE IN:

- BLACK MESH / BLACK SEAT
- BLACK MESH / GRAY SEAT

- GRAY MESH / BLACK SEAT
- GRAY MESH / GRAY SEAT



BUILT TO LAST ALL DAY. EVERY DAY.

OPTIONAL HEADREST

HIGH-PERFORMANCE ERGONOMIC MESH BACK

LUMBAR SUPPORT

SOFT TOUCH INJECTED
POLYURETHANE ARMS

ANATOMICAL SEAT HIGH-PERFORMANCE LAMINATED FOAM

RELAX MULTI-FUNCTION MECHANISM HEIGHT, LOCK, TILT & TENSION

> NYLON BASE 65MM NYLON CASTERS





AVAILABLE IN:







BLACK POLYESTER SEAT

BLACK MESH BACK

ANY WAY YOU WANT IT SUPPORT. DELUXE MODEL.





OPTIONAL HEADREST

HIGH-PERFORMANCE ERGONOMIC MESH BACK

LUMBAR SUPPORT

PREMIUM 4D ARMS
SOFT INJECTED POLYURETHANE

INJECTED FOAM SEAT
DEPTH & HEIGHT ADJUSTMENT

SYNCRON MULTI-FUNCTION 4-STAGE MECHANISM HEIGHT, LOCK, TILT & TENSION

NYLON BASE 65MM NYLON CASTERS




AVAILABLE IN:



BLACK POLYESTER SEAT





BLACK MESH BACK

GRAY MESH BACK

