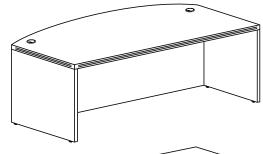


— FFAT	URES			
				European Import
Kai Lan	rinate (ollection	D667	2, P-1, .SG
			SPECS SKU	PEDESTAL FINISH
Constru	ction:	Tops, side panels three-ply balance premium grade t	ed panels finish	ed in
Fin	ishes:	Espresso (ESP) Mahogany (MAH Samoa Gray (SG Matte White (W Walnut (WN) Black (BLK)* on M) HT)	in Worksurfaces
L	_ocks:	All storage is loc	kable. Specific keyin	g options available.
Asse	mbly:	Assembly require and Storage Cab		
Keyhole P	alls	Grommet	à C	Edge Treatment
Satin Nick Matte Blac		Data & Pov Protectio		Fluted 3mm Banding
iRize H	reight F	fdjustable	Collectic	かん Vietnam Import
Color Options:	Black (BLK) Silver (SLV) White (WH		/	ble Desk SKU HT_F_NG
Material:	Steel		iR	Rize Base SKU
Compatibility:	Kai Worksui Kai L-Config Kai U-Config	gurations		40L .WHT BASE COLOR
	— KAI & II	RIZE PRODUC	TOUTLINE	s

.ESP Espresso .MAHO Mahogany .WHT Matte White .SG Samoa Gray .WN Walnut

0	

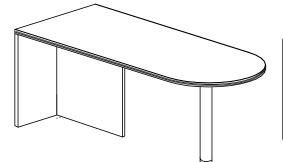
RECTANGULAR DESK SHELL							
PRODUCT CODE	DEPTH	WIDTH	HEIGHT	WEIGHT	LIST PRICE		
D2448	23.75	48.25	29	72	\$476		
D3048	30.25	48.25	29	94	\$538		
D3060	30.25	60.25	29	108	\$589		
D3066	30.25	66.25	29	115	\$615		
D3071	30.25	71	29	137	\$660		
D3671	35.75	71	29	137	\$713		



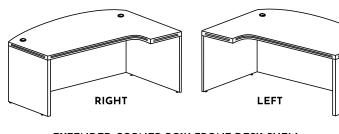
BOW FRONT	DESK SHEL	-L			
PRODUCT CODE	DEPTH	WIDTH	HEIGHT	WEIGHT	LIST PRICE
DB3671	36-41	71	29	146	\$747
	_				



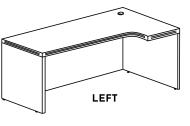
CREDENZA SHELL						
PRODUCT CODE	DEPTH	WIDTH	HEIGHT	WEIGHT	LIST PRICE	
C2466	23.75	66.25	29	96	\$547	
C2471	23.75	71	29	101	\$564	

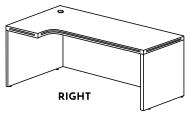


D-TOP SHELL					
PRODUCT CODE	DEPTH	WIDTH	HEIGHT	WEIGHT	LIST PRICE
DT3071	30.25	71	29	86	\$484
DT3671	35.75	71	29	90	\$511



EXTENDED CORNER BOW FRONT DESK SHELL						
PRODUCT CODE	DEPTH	WIDTH	HEIGHT	WEIGHT	LIST PRICE	
EBD3671R	30-41	71	29	146	\$993	
EBD3671L	30-41	71	29	146	\$993	

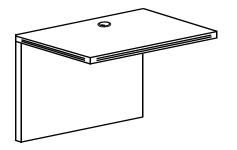




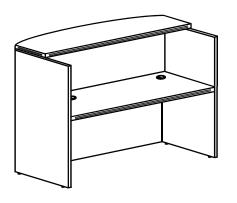
_	EXTENDED	CORNER	CREDENZ	A —

PRODUCT CODE	DEPTH	WIDTH	HEIGHT	WEIGHT	LIST PRICE
CC71R	24-36	71	29	96	\$756
CC71L	24-36	71	29	96	\$756

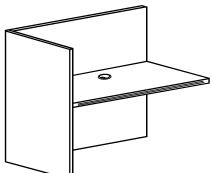
NON-HANDED RETURN SHELL							
PRODUCT CODE	DEPTH	WIDTH	HEIGHT	WEIGHT	LIST PRICE		
R2040	20.25	39.5	29	59	\$361		
R2442	23.75	42	29	66	\$380		
R2448	23.75	48	29	74	\$415		



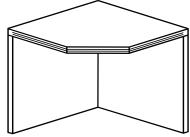
	L ——				
PRODUCT CODE	DEPTH	WIDTH	HEIGHT	WEIGHT	LIST PRICE
B2436	23.75	36	29	57	\$327
B2442	23.75	42	29	58	\$327
B2448	23.75	48	29	59	\$352



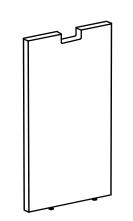
RECEPTION DESK SHELL						
PRODUCT CODE	DEPTH	WIDTH	HEIGHT	WEIGHT	LIST PRICE	
RD3071	30-36	71	29-42	201	\$1,053	
	_					



RECEPTION NON-HANDED RETURN SHELL								
PRODUCT CODE DEPTH WIDTH HEIGHT WEIGHT LIST PRICE								
RR2442	23.75	42	29-42	84	\$528			



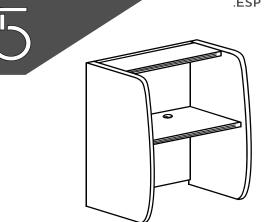
CORNER DI	ESK SHEL	.L ——			
PRODUCT CODE	DEPTH	WIDTH	HEIGHT	WEIGHT	LIST PRICE
CR36	36	36	29	91	\$511

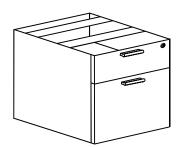


HALF GABLE	I FG				NEW 2024
PRODUCT CODE		WIDTH	HEIGHT	WEIGHT	LIST PRICE
GL2814	1	14	28	10	\$99
	•				

BUILD IT YOUR WAY

KAI LAMINATE





----- STUDY CARREL ------

PRODUCT CODE	DEPTH	WIDTH	HEIGHT	WEIGHT	LIST PRICE
SC3648	27.5	36	48	146	\$660
	_				

SUSPENDED BOX/FILE PEDESTAL -

PRODUCT CODE	DEPTH	WIDTH	HEIGHT	WEIGHT	LIST PRICE
BF20	18	15.5	20	36	\$402
BF24	22	15.5	20	40	\$416



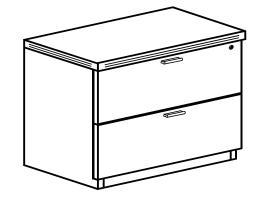
BOX/BOX/FILE PEDESTAL								
PRODUCT CODE	DEPTH	WIDTH	HEIGHT	WEIGHT	LIST PRICE			
BBF24	22	15.5	28	62	\$619			



FILE/FILE PEDESTAL								
PRODUCT CODE	DEPTH	WIDTH	HEIGHT	WEIGHT	LIST PRICE			
FF24	22	15.5	28	61	\$586			



MULTI-FILE LATERAL FILE									
PRODUCT CODE	DEPTH	WIDTH	HEIGHT	WEIGHT	LIST PRICE				
MFL	22.5	30.5	29	125	\$1,270				

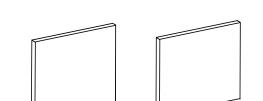


2 DRAWER LATERAL FILE								
PRODUCT CODE DEPTH WIDTH HEIGHT WEIGHT LIST PRICE								
L30	22.5	30.5	29	108	\$1,006			
L36	22.5	34.5	29	130	\$1,192			

\$114

PRODUCT CODE	DEPTH	WIDTH	HEIGHT	WEIGHT	LIST PRICE
WD66	.63	15.75	15.13	8	\$105
WD71	.63	17	15.13	9	\$105



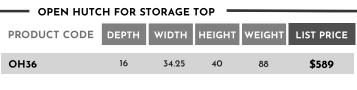


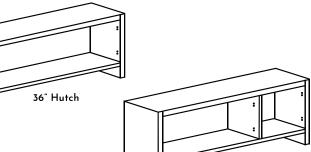
GLASS DOORS FOR OPEN HUTCH (SOLD AS PAIRS)

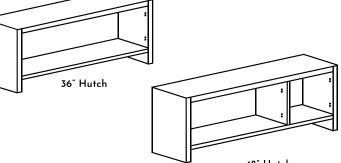
PRODUCT CODE	DEPTH	WIDTH	HEIGHT	WEIGHT	LIST PRICE
GD66	.75	15.75	15.13	10	\$391
GD71	.75	17	15.13	10	\$391

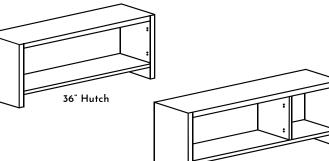


OPEN HUTCH FOR DESK OR CREDENZA TOP								
PRODUCT CODE DEPTH WIDTH HEIGHT WEIGHT LIST PRICE								
ОН66	14.75	66.25	40	111	\$858			
OH71	14.75	71	40	124	\$894			









WIDTH

35.5

47.5

HEIGHT

17

17

WALL MOUNTED HUTCH

14.25

14.25

PRODUCT CODE DEPTH

WH36

WH48

48″	Hutch

LIST PRICE

\$521


\$656

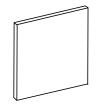
WEIGHT

36.5

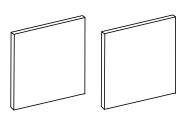
48.5







GD66 for OH66 GD71 for OH71



.75

WD36 for WH36 PAIR WD48-1 for WH48 SINGLE WD48-2 for WH48 PAIR

LAMINATE DOORS FOR WALL MOUNTED HUTCH							
PRODUCT CODE DEPTH WIDTH HEIGHT WEIGHT LIST PRICE							
WD36	.75	17.75	17	9.5	\$109		
WD48-1	.75	15.75	17	4.75	\$58		

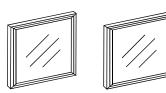
15.75

17

9.5

WD48-2







GD36 for WH36 PAIR GD48-1 for WH48 SINGLE GD48-2 for WH48 PAIR

PRODUCT CODE	DEPTH	WIDTH	HEIGHT	WEIGHT	LIST PRICE
GD36	.75	15.75	15.13	10	\$391
GD48-1	.75	17	15.13	10	\$391
GD48-2	.75	17	15.13	20	\$196



- 3 DRAWER LATERAL FILE

PRODUCT CODE	DEPTH	WIDTH	HEIGHT	WEIGHT	LIST PRICE
L36DR3	22.5	34.5	42	157	\$2,470



•	

4 DRAWER L	4 DRAWER LATERAL FILE						
PRODUCT CODE	DEPTH	WIDTH	HEIGHT	WEIGHT	LIST PRICE		
L36DR4	22.5	34.5	54	211	\$2,989		

- CREDENZA WITH DOUBLE LATERAL FILES -

PRODUCT CODE	DEPTH	WIDTH	HEIGHT	WEIGHT	LIST PRICE
C2471P-4	23.75	71	29	361	\$2,946

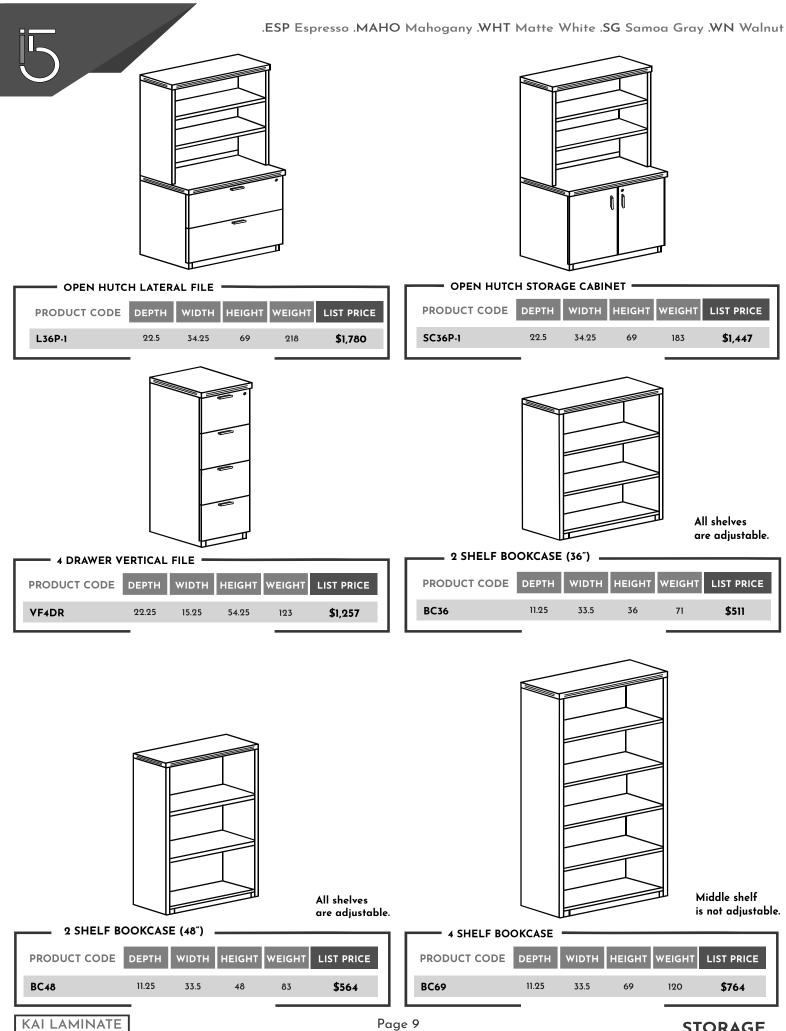


CREDENZA	WITH	DOUBLE	STORAGE	CABINETS	1
CREDENZA	WITH	DOUBLE	STORAGE	CABINETS	

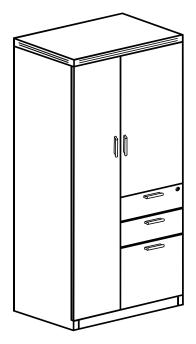
PRODUCT CODE	DEPTH	WIDTH	HEIGHT	WEIGHT	LIST PRICE
C2471P-6	23.75	71	29	291	\$2,280

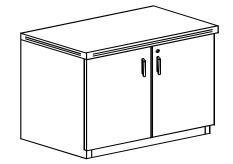
CREDENZA	WITH LATERAL	FILE & STORAGE CA	ABINET —
CILEBEILER		THE & STORAGE C	

PRODUCT CODE	DEPTH	WIDTH	HEIGHT	WEIGHT	LIST PRICE
C2471P-5	23.75	71	29	326	\$2,613



STORAGE





WARDROBE					
PRODUCT CODE	DEPTH	WIDTH	HEIGHT	WEIGHT	LIST PRICE
WDC69	18.75	24	69	182	\$2,079

STORAGE CA	ARINEI -				
PRODUCT CODE	DEPTH	WIDTH	HEIGHT	WEIGHT	LIST PRICE
SC36	22.5	34.5	29	95	\$858



Also Available in .BLK Black finish

----- MOBILE PEDESTAL

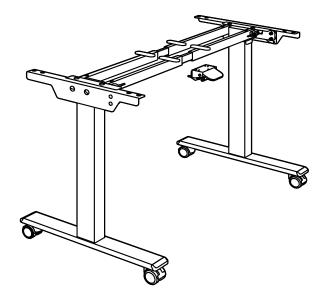
PRODUCT CODE	DEPTH	WIDTH	HEIGHT	WEIGHT	LIST PRICE
MBF24	22	15.5	23.5	51	\$553

.ESP Espresso .MAHO	Mahogany .WHT Matte White .SG Samoa Gray .WN Walnut
Edges are not fluted.	Edges are not fluted.
END TABLEPRODUCT CODEDEPTHWIDTHHEIGHTWEIGHTLIST PRICEEND2222222137\$306	COFFEE TABLEPRODUCT CODEDEPTHWIDTHHEIGHTWEIGHTLIST PRICECOF4848221652\$417
	Top is one solid piece.
ROUND TABLE PRODUCT CODE DEPTH WIDTH HEIGHT WEIGHT LIST PRICE RT36 36 29 81 \$539 RT42 42 42 29 81 \$587 RT48 48 48 29 94 \$731	RACETRACK CONFERENCE TABLE PRODUCT CODE DEPTH WIDTH HEIGHT WEIGHT LIST PRICE CT71 35.75 71 29 104 \$869
Top is two panels that fit together.	Top is two panels that fit together.
RACETRACK CONFERENCE TABLE	PRODUCT CODE DEPTH WIDTH HEIGHT WEIGHT LIST PRICE
PRODUCT CODEDEPTHWIDTHHEIGHTWEIGHTLIST PRICECT96429629155\$1,232	CT120 48 120 29 187 \$1,688 CT144 48 144 29 232 \$2,144
ROUND TABLE SEATING GUIDE	CONFERENCE TABLE SEATING GUIDE
PRODUCT CODE SEATS ROOM NEEDED	PRODUCT CODE SEATS ROOM NEEDED
RT36 3-4 people 10' x 10' RT42 4-5 people 11' x 11' RT48 5-6 people 12' x 12'	CT716 people12' x 9'CT966-8 people14' x 19.5'CT1208 people16' x 10'CT14410 people18' x 10'

KAI	IΔ	М	NΔ	TE
		1.4.1.1	1 1/7	

Page 11

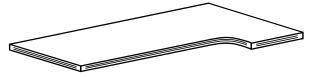




PRICE DROP

CONNECT F		TADLE -			
PRODUCT CODE	DEPTH	WIDTH	HEIGHT	WEIGHT	LIST PRICE
NFT4872	23.62	47.35-68.9	29.53	37	\$780

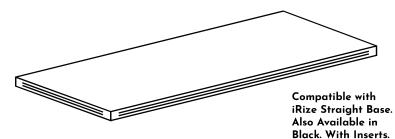
					il	Compatible with Rize L-Base.	I
- FLUT	ED STR	AIGHT W	ORKSUR	FACE (VE	RTICAL G	RAIN)	IΓ
PRODUCT	CODE	DEPTH	WIDTH	HEIGHT	WEIGHT	LIST PRICE	
WS2424.	.F.NG	24	24	1	13.5	\$115	
WS2436.	.F.NG	24	36	1	20	\$173	
WS2442.	.F.NG	24	42	1	23.5	\$202	
		_					



Compatible with iRize L-Base. Horizontal Grain.

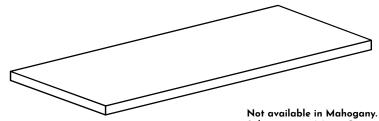
— FLUTED EXTENDED CORNER WORKSURFACE —

PRODUCT CODE	DEPTH	WIDTH	HEIGHT	WEIGHT	LIST PRICE
WSEC2460F.NG	24-36	60	1	55.5	\$343
WSEC2472. F.NG	24-36	72	1	60.25	\$395



- FLUTED STRAIGHT WORKSURFACE (HORIZONTAL GRAIN) -

PRODUCT CODE	DEPTH	WIDTH	HEIGHT	WEIGHT	LIST PRICE
WS2448	24	48	1	26.75	\$229
WS2460F.NG	24	60	1	33.5	\$287
WS2472	24	72	1	33.5	\$344
WS3048F.NG	30	48	1	33.5	\$287
WS3060F.NG	30	60	1	41.75	\$359
WS3072	30	72	1	50	\$430

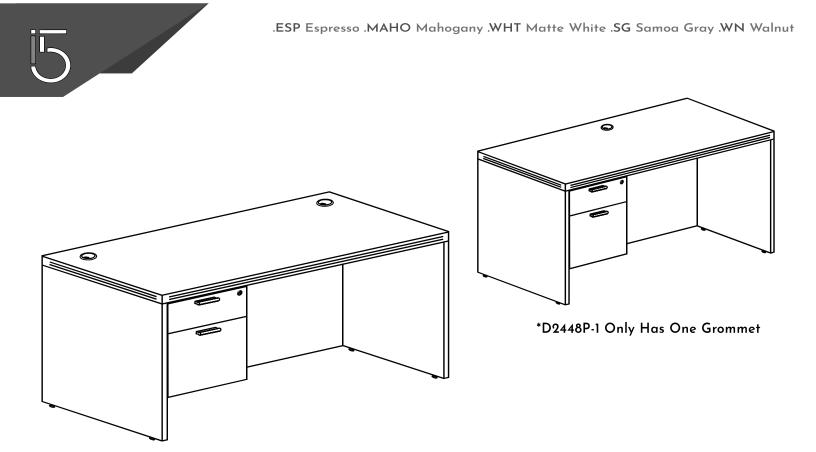


Select sizes in Matte Gray.

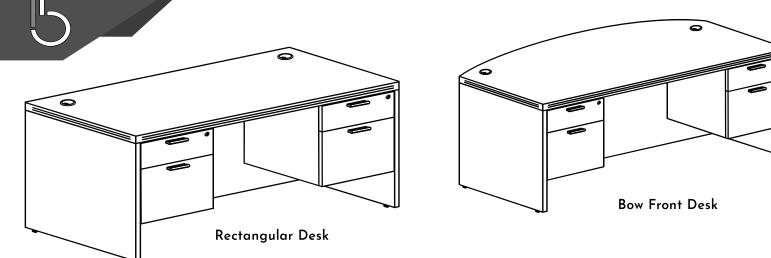
— STRAIGHT WORKSURFACE (HORIZONTAL GRAIN) =

PRODUCT CODE	DEPTH	WIDTH	HEIGHT	WEIGHT	LIST PRICE
WS2448-NF	24	48	1	26.75	\$208
WS2460-NF	24	60	1	33.5	\$261
WS2472-NF	24	72	1	33.5	\$312
WS3060-NF	30	60	1	41.75	\$326

٦



RECTANGULAR DESK WITH SINGLE SUSPENDED PEDESTAL									
PRODUCT CODE	COMPONENT	DEPTH	WIDTH	HEIGHT	WEIGHT	LIST PRICE			
D2448P-1	Desk	23.75	48.25	29	72	\$891			
	Box/File Ped	22	15.5	20	40				
D3048P-1	Desk	30.25	48.25	29	94	\$954			
	Box/File Ped	22	15.5	20	40				
D3060P-3	Desk	30.25	60.25	29	108	\$1,005			
	Box/File Ped	22	15.5	20	40				
D3066P-3	Desk	30.25	66.25	29	115	\$1,031			
	Box/File Ped	22	15.5	20	40				
D3071P-1	Desk	30.25	71	29	137	\$1,076			
	Box/File Ped	22	15.5	20	40				
D3671P-3	Desk	35.75	71	29	137	\$1,129			
	Box/File Ped	22	15.5	20	40				

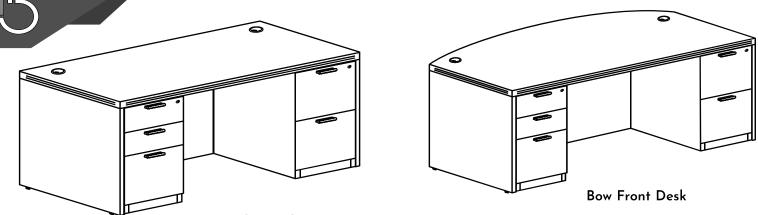


RECTANGULAR DESK WITH DOUBLE SUSPENDED PEDESTALS

PRODUCT CODE	COMPONENT	DEPTH	WIDTH	HEIGHT	WEIGHT	LIST PRICE
D3060P-1	Desk	30.25	60.25	29	108	\$1,421
	Box/File Ped	22	15.5	20	40	
	Box/File Ped	22	15.5	20	40	
D3066P-1	Desk	30.25	66.25	29	115	\$1,447
	Box/File Ped	22	15.5	20	40	
	Box/File Ped	22	15.5	20	40	
D3071P-2	Desk	30.25	71	29	137	\$1,492
	Box/File Ped	22	15.5	20	40	
	Box/File Ped	22	15.5	20	40	
D3671P-1	Desk	35.75	71	29	137	\$1,545
	Box/File Ped	22	15.5	20	40	
	Box/File Ped	22	15.5	20	40	

BOW FRONT DESK WITH DOUBLE SUSPENDED PEDESTALS -

PRODUCT CODE	COMPONENT	DEPTH	WIDTH	HEIGHT	WEIGHT	LIST PRICE
BD3671P-1	Desk	36-41	71	29	146	\$1,579
	Box/File Ped	22	15.5	20	40	
	Box/File Ped	22	15.5	20	40	



Rectangular Desk

RECTANGULAR DESK WITH DOUBLE FULL PEDESTALS -

			_	_		
PRODUCT CODE	COMPONENT	DEPTH	WIDTH	HEIGHT	WEIGHT	LIST PRICE
D3060P-2	Desk	30.25	60.25	29	108	\$1,792
	Box/Box/File Ped	22	15.5	28	62	
	File/File Ped	22	15.5	28	61	
D3066P-2	Desk	30.25	66.25	29	115	\$1,819
	Box/Box/File Ped	22	15.5	28	62	
	File/File Ped	22	15.5	28	61	
D3071P-3	Desk	30.25	71	29	137	\$1,864
	Box/Box/File Ped	22	15.5	28	62	
	File/File Ped	22	15.5	28	61	
D3671P-2	Desk	35.75	71	29	137	\$1,917
	Box/Box/File Ped	22	15.5	28	62	
	File/File Ped	22	15.5	28	61	

BOW FRONT DESK WITH DOUBLE FULL PEDESTALS –

PRODUCT CODE	COMPONENT	DEPTH	WIDTH	HEIGHT	WEIGHT	LIST PRICE
BD3671P-2	Desk	36-41	71	29	146	\$1,951
	Box/Box/File Ped	22	15.5	28	62	
	File/File Ped	22	15.5	28	61	



CREDENZA WITH SINGLE SUSPENDED PEDESTAL -

PRODUCT CODE	COMPONENT	DEPTH	WIDTH	HEIGHT	WEIGHT	LIST PRICE
C2466P-1	Credenza	23.75	66.25	29	96	\$963
	Box/File Ped	22	15.5	20	40	
C2471P-1	Credenza	23.75	71	29	101	\$976
	Box/File Ped	22	15.5	20	40	





CREDENZA WITH SINGLE FULL PEDESTAL

PRODUCT CODE	COMPONENT	DEPTH	WIDTH	HEIGHT	WEIGHT	LIST PRICE
C2466P-2	Credenza	23.75	66.25	29	96	\$1,165
	Box/Box/File Ped	22	15.5	28	62	
C2471P-2	Credenza	23.75	71	29	101	\$1,182
	Box/Box/File Ped	22	15.5	28	62	
C2466P-4	Credenza	23.75	66.25	29	96	\$1,132
	File/File Ped	22	15.5	28	61	
C2471P-7	Credenza	23.75	71	29	101	\$1,149
	File/File Ped	22	15.5	28	61	



CREDENZA WITH DOUBLE SUSPENDED PEDESTALS -

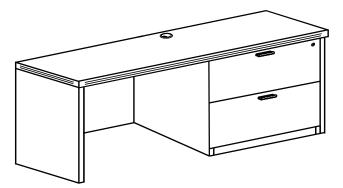
PRODUCT CODE	COMPONENT	DEPTH	WIDTH	HEIGHT	WEIGHT	LIST PRICE
C2466P-5	Credenza	23.75	66.25	29	96	\$1,379
	Box/File Ped	22	15.5	20	40	
	Box/File Ped	22	15.5	20	40	
C2471P-8	Credenza	23.75	71	29	101	\$1,395
	Box/File Ped	22	15.5	20	40	
	Box/File Ped	22	15.5	20	40	



CREDENZA WITH DOUBLE FULL PEDESTALS

PRODUCT CODE	COMPONENT	DEPTH	WIDTH	HEIGHT	WEIGHT	LIST PRICE
C2466P-6	Credenza	23.75	66.25	29	96	\$1,751
	Box/Box/File Ped	22	15.5	28	62	
	File/File Ped	22	15.5	28	61	
C2471P-9	Credenza	23.75	71	29	101	\$1,767
	Box/Box/File Ped	22	15.5	28	62	
	File/File Ped	22	15.5	28	61	





Credenzas can be used to attach double units for extra storage. Optional 66" or 71" Open Hutch (OH66, OH71) can be attached to include wood or glass doors for even more storage.



CREDENZA WITH SINGLE LATERAL FILE

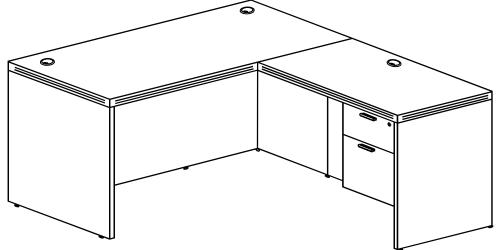
PRODUCT CODE	COMPONENT	DEPTH	WIDTH	HEIGHT	WEIGHT	LIST PRICE
C2466P-3	Credenza	23.75	66.25	29	96	\$1,553
	Lateral File	22.5	30.5	29	108	
C2471P-3	Credenza	23.75	71	29	101	\$1,569
	Lateral File	22.5	30.5	29	108	

CREDENZA WITH DOUBLE LATERAL FILES -

PRODUCT CODE	COMPONENT	DEPTH	WIDTH	HEIGHT	WEIGHT	LIST PRICE
C2471P-4	Credenza	23.75	71	29	101	\$2,946
	Lateral File	22	34.5	29	130	
	Lateral File	22	34.5	29	130	

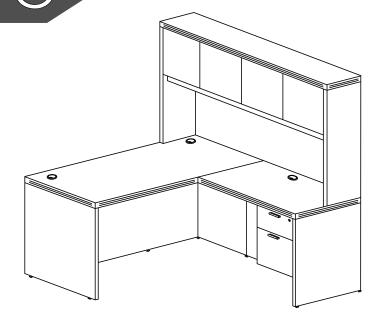
CREDENZA WITH DOUBLE STORAGE CABINETS -

PRODUCT CODE	COMPONENT	DEPTH	WIDTH	HEIGHT	WEIGHT	LIST PRICE
C2471P-6	Credenza	23.75	71	29	101	\$2,280
	Storage Cabinet	22	34.5	29	95	
	Storage Cabinet	22	34.5	29	95	



L-DESK WITH SINGLE SUSPENDED PEDESTAL **PRODUCT CODE** COMPONENT DEPTH WIDTH HEIGHT WEIGHT LIST PRICE D6072P-1 Desk 30.25 60.25 29 108 \$1,384 Return 23.75 42 29 66 **Box/File Ped** 22 15.5 20 40 Desk 30.25 60.25 D6078P-1 29 108 \$1,419 Return 23.75 48 29 74 Box/File Ped 22 15.5 20 40 Desk 30.25 66.25 29 115 \$1,411 D6672P-3 Return 23.75 42 29 66 Box/File Ped 22 15.5 20 40 Desk 30.25 66.25 29 115 D6678P-1 \$1,446 Return 23.75 48 29 74 Box/File Ped 22 15.5 20 40 D7172P-1 Desk 30.25 71 29 137 \$1,456 Return 23.75 29 42 66 Box/File Ped 22 15.5 20 40 D7178P-2 Desk 30.25 71 29 137 \$1,491 Return 23.75 48 29 74 Box/File Ped 22 15.5 20 40 D7178P-1 Desk 35.75 71 29 137 \$1,509 Return 23.75 29 42 66 Box/File Ped 22 15.5 20 40 D7184P-1 Desk 35.75 71 29 \$1,544 137 Return 23.75 48 29 74 Box/File Ped 22 15.5 20 40

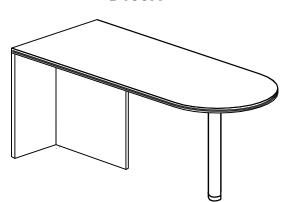
ADD A HUTCH TO L-DESK CONFIGURATIONS

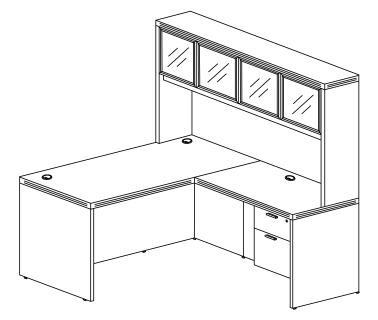




PRODUCT CO	ODE	LIST PRICE
DH6072P-1	60L x 72W	\$2,495
DH6078P-1	60L x 78W	\$2,530
DH6672P-1	66L x 72W	\$2,522
DH6678P-1	66L x 78W	\$2,557
DH7172P-1	71L x 72W	\$2,567
DH7178P-2	71L x 78W	\$2,602
DH7178P-1	71L x 78W	\$2,620
DH7184P-1	71L x 84W	\$2,655





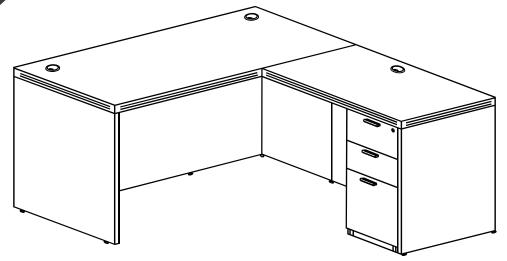


- REVERSIBLE L-DESK WITH GLASS DOOR HUTCH -

PRODUCT CO	DE	LIST PRICE
DH6072P-2	60L x 72W	\$3,058
DH6078P-2	60L x 78W	\$3,094
DH6672P-2	66L x 72W	\$3,085
DH6678P-2	66L x 78W	\$3,120
DH7172P-2	71L x 72W	\$3,130
DH7178P-4	71L x 78W	\$3,165
DH7178P-3	71L x 78W	\$3,183
DH7184P-2	71L x 84W	\$3,218

ADD A MOBILE PEDESTAL MBF24

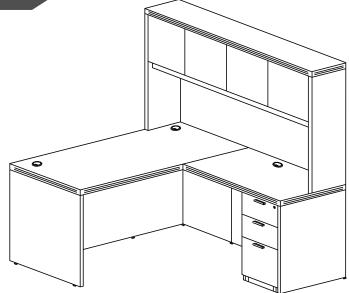




L-DESK WITH SINGLE FULL PEDESTAL

PRODUCT CODE	COMPONENT	DEPTH	WIDTH	HEIGHT	WEIGHT	LIST PRICE
			_	_		
D6072P-2	Desk	30.25	60.25	29	108	\$1,587
	Return	23.75	42	29	66	
	Box/Box/File Ped	22	15.5	28	62	
D6078P-2	Desk	30.25	60.25	29	108	\$1,622
	Return	23.75	48	29	74	
	Box/Box/File Ped	22	15.5	28	62	
D6672P-4	Desk	30.25	66.25	29	115	\$1,613
	Return	23.75	42	29	66	
	Box/Box/File Ped	22	15.5	28	62	
D6678P-2	Desk	30.25	66.25	29	115	\$1,648
	Return	23.75	48	29	74	
	Box/Box/File Ped	22	15.5	28	62	
D7172P-2	Desk	30.25	71	29	137	\$1,658
	Return	23.75	42	29	66	
	Box/Box/File Ped	22	15.5	28	62	
D7178P-4	Desk	30.25	71	29	137	\$1,693
	Return	23.75	48	29	74	
	Box/Box/File Ped	22	15.5	28	62	
D7178P-3	Desk	35.75	71	29	137	\$1,711
	Return	23.75	42	29	66	
	Box/Box/File Ped	22	15.5	28	62	
D7184P-2	Desk	35.75	71	29	137	\$1,746
	Return	23.75	48	29	74	
	Box/Box/File Ped	22	15.5	28	62	

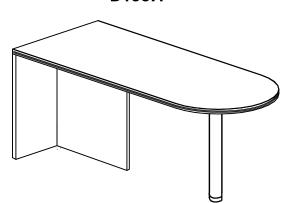
ADD A HUTCH TO L-DESK FULL PEDESTAL CONFIGURATIONS

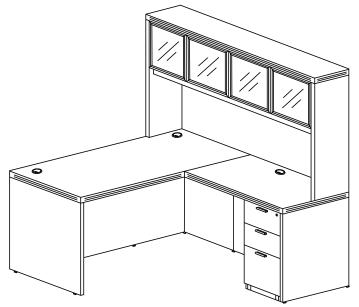




PRODUCT CO	DDE	LIST PRICE
DH6072P-3	60L x 72W	\$2,698
DH6078P-3	60L x 78W	\$2,733
DH6672P-3	66L x 72W	\$2,724
DH6678P-3	66L x 78W	\$2,759
DH7172P-3	71L x 72W	\$2,769
DH7178P-6	71L x 78W	\$2,804
DH7178P-5	71L x 78W	\$2,822
DH7184P-3	71L x 84W	\$2,857





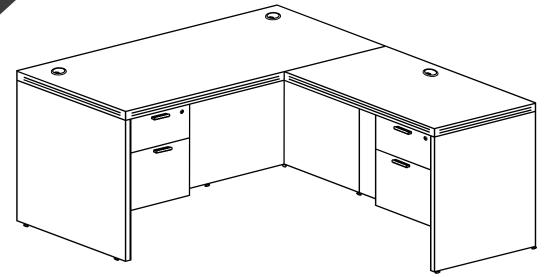


- REVERSIBLE L-DESK WITH GLASS DOOR HUTCH -

PRODUCT CO	DE	LIST PRICE
DH6072P-4	60L x 72W	\$3,261
DH6078P-4	60L x 78W	\$3,296
DH6672P-4	66L x 72W	\$3,287
DH6678P-4	66L x 78W	\$3,322
DH7172P-4	71L x 72W	\$3,332
DH7178P-8	71L x 78W	\$3,368
DH7178P-7	71L x 78W	\$3,385
DH7184P-4	71L x 84W	\$3,420

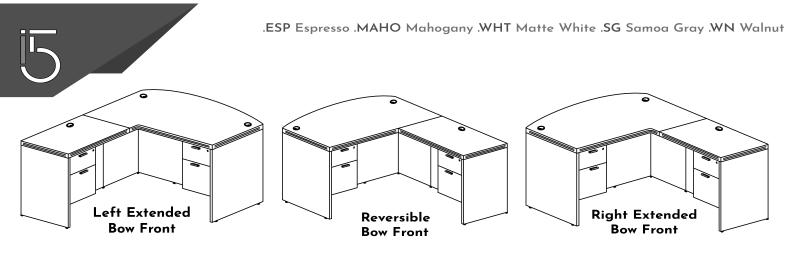
ADD A MOBILE PEDESTAL MBF24





REVERSIBLE L-DESK WITH DOUBLE SUSPENDED PEDESTALS

PRODUCT CODE	COMPONENT	DEPTH	WIDTH	HEIGHT	WEIGHT	LIST PRICE
D6672P-1	Desk	30.25	66.25	29	115	\$1,826
	Return	23.75	42	29	66	
	Box/File Ped	22	15.5	20	40	
	Box/File Ped	22	15.5	20	40	
D6678P-3	Desk	30.25	66.25	29	115	\$1,862
	Return	23.75	48	29	74	
	Box/File Ped	22	15.5	20	40	
	Box/File Ped	22	15.5	20	40	
D7172P-3	Desk	30.25	71	29	137	\$1,872
	Return	23.75	42	29	66	
	Box/File Ped	22	15.5	20	40	
	Box/File Ped	22	15.5	20	40	
D7178P-6	Desk	30.25	71	29	137	\$1,907
	Return	23.75	48	29	74	
	Box/File Ped	22	15.5	20	40	
	Box/File Ped	22	15.5	20	40	
D7178P-5	Desk	35.75	71	29	137	\$1,924
	Return	23.75	42	29	66	
	Box/File Ped	22	15.5	20	40	
	Box/File Ped	22	15.5	20	40	
D7184P-3	Desk	35.75	71	29	137	\$1,960
	Return	23.75	48	29	74	
	Box/File Ped	22	15.5	20	40	
	Box/File Ped	22	15.5	20	40	



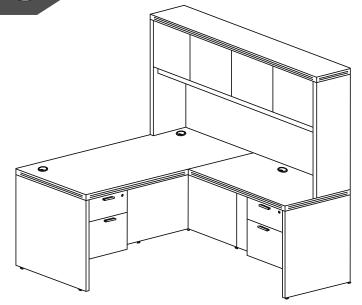
REVERSIBLE BOW FRONT L-DESK WITH DOUBLE SUSPENDED PEDESTALS

PRODUCT CODE	COMPONENT	DEPTH	WIDTH	HEIGHT	WEIGHT	LIST PRICE
BD7178P-1	Desk	36-41	71	29	146	\$1,958
	Return	23.75	42	29	66	
	Box/File Ped	22	15.5	20	40	
	Box/File Ped	22	15.5	20	40	
BD7184P-1	Desk	36-41	71	29	146	\$1,994
	Return	23.75	48	29	74	
	Box/File Ped	22	15.5	20	40	
	Box/File Ped	22	15.5	20	40	

EXTENDED BOW FRONT L-DESK WITH DOUBLE SUSPENDED PEDESTALS

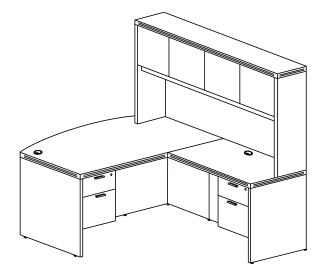
PRODUCT CODE	COMPONENT	DEPTH	WIDTH	HEIGHT	WEIGHT	LIST PRICE
EBD7184P-1R	Desk	30-41	71	29	108	\$2,204
	Return	23.75	42	29	66	
	Box/File Ped	22	15.5	20	40	
	Box/File Ped	22	15.5	20	40	
EBD7184P-1L	Desk	30-41	71	29	108	\$2,204
	Return	23.75	42	29	66	
	Box/File Ped	22	15.5	20	40	
	Box/File Ped	22	15.5	20	40	
EBD7190P-1R	Desk	30-41	71	29	115	\$2,239
	Return	23.75	48	29	74	
	Box/File Ped	22	15.5	20	40	
	Box/File Ped	22	15.5	20	40	
EBD7190P-1L	Desk	30-41	71	29	115	\$2,239
	Return	23.75	48	29	74	
	Box/File Ped	22	15.5	20	40	
	Box/File Ped	22	15.5	20	40	

ADD AN OPEN HUTCH 71" TO L-DESK FULL PEDESTAL CONFIGURATIONS WITH 2 DOOR KITS (4 DOORS)



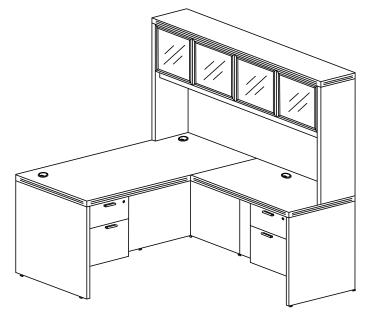
- REVERSIBLE L-DESK WITH WOOD DOOR HUTCH -

PRODUCT CO	PRODUCT CODE		
DH6672P-5	66L x 72W	\$2,937	
DH6678P-5	66L x 78W	\$2,973	
DH7172P-5	71L x 72W	\$2,983	
DH7178P-10	71L x 78W	\$3,018	
DH7178P-9	71L x 78W	\$3,035	
DH7184P-5	71L x 84W	\$3,071	



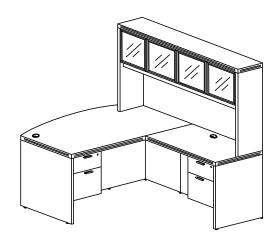
REVERSIBLE BOW FRONT L-DESK WOOD HUTCH

PRODUCT CC	LIST PRICE		
BDH7178P-1	BDH7178P-1 71L x 78W		
BDH7184P-1	71L x 84W	\$3,105	



REVERSIBLE L-DESK WITH GLASS DOOR HUTCH =

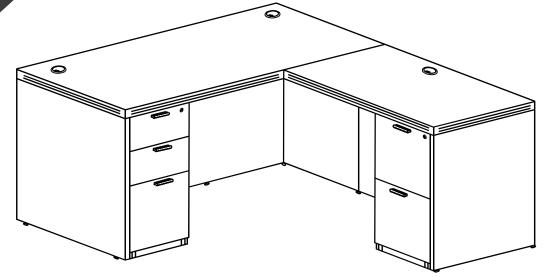
PRODUCT CO	PRODUCT CODE			
DH6672P-6	66L x 72W	\$3,501		
DH6678P-6	66L x 78W	\$3,536		
DH7172P-6	71L x 72W	\$3,546		
DH7178P-12	71L x 78W	\$3,581		
DH7178P-11	71L x 78W	\$3,599		
DH7184P-6	71L x 84W	\$3,634		



REVERSIBLE BOW FRONT L-DESK GLASS HUTCH

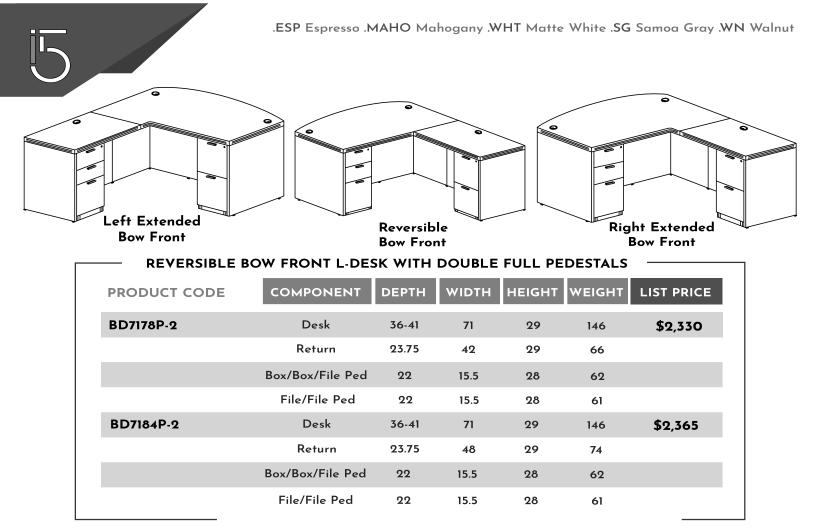
PRODUCT CO	LIST PRICE			
BDH7178P-2	BDH7178P-2 71L x 78W			
BDH7184P-2	71L x 84W	\$3,668		

KAI LAMINATE



REVERSIBLE L-DESK WITH DOUBLE FULL PEDESTALS

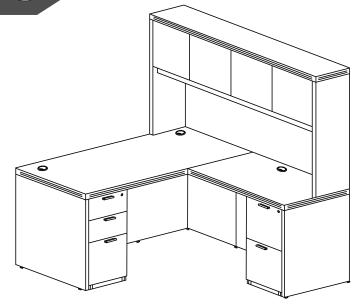
PRODUCT CODE	COMPONENT	DEPTH	WIDTH	HEIGHT	WEIGHT	LIST PRICE
D6672P-2	Desk	30.25	66.25	29	115	\$2,198
	Return	23.75	42	29	66	
	File/File Ped	22	15.5	28	61	
	Box/Box/File Ped	22	15.5	28	62	
D6678P-4	Desk	30.25	66.25	29	115	\$2,233
	Return	23.75	48	29	74	
	File/File Ped	22	15.5	28	61	
	Box/Box/File Ped	22	15.5	28	62	
D7172P-4	Desk	30.25	71	29	137	\$2,243
	Return	23.75	42	29	66	
	File/File Ped	22	15.5	28	61	
	Box/Box/File Ped	22	15.5	28	62	
D7178P-8	Desk	30.25	71	29	137	\$2,279
	Return	23.75	48	29	74	
	File/File Ped	22	15.5	28	61	
	Box/Box/File Ped	22	15.5	28	62	
D7178P-7	Desk	35.75	71	29	137	\$2,296
	Return	23.75	42	29	66	
	File/File Ped	22	15.5	28	61	
	Box/Box/File Ped	22	15.5	28	62	
D7184P-4	Desk	35.75	71	29	137	\$2,331
	Return	23.75	48	29	74	
	File/File Ped	22	15.5	28	61	
	Box/Box/File Ped	22	15.5	28	62	



EXTENDED BOW FRONT L-DESK WITH DOUBLE SUSPENDED PEDESTALS

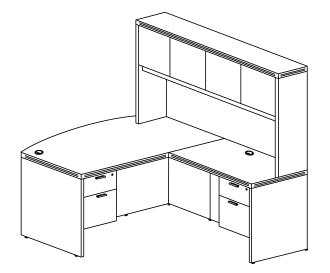
PRODUCT CODE	COMPONENT	DEPTH	WIDTH	HEIGHT	WEIGHT	LIST PRICE
EBD7184P-2R	Desk	30-41	71	29	108	\$2,576
	Return	23.75	42	29	66	
	Box/Box/File Ped	22	15.5	28	62	
	File/File Ped	22	15.5	28	61	
EBD7184P-2L	Desk	30-41	71	29	108	\$2,576
	Return	23.75	42	29	66	
	Box/Box/File Ped	22	15.5	28	62	
	File/File Ped	22	15.5	28	61	
EBD7190P-2R	Desk	30-41	71	29	115	\$2,611
	Return	23.75	48	29	74	
	Box/Box/File Ped	22	15.5	28	62	
	File/File Ped	22	15.5	28	61	
EBD7190P-2L	Desk	30-41	71	29	115	\$2,611
	Return	23.75	48	29	74	
	Box/Box/File Ped	22	15.5	28	62	
	File/File Ped	22	15.5	28	61	

ADD AN OPEN HUTCH 71" TO L-DESK FULL PEDESTAL CONFIGURATIONS WITH 2 DOOR KITS (4 DOORS)



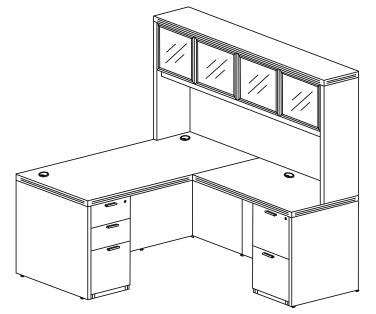
- REVERSIBLE L-DESK WITH WOOD DOOR HUTCH -

PRODUCT CO	PRODUCT CODE		
DH6672P-7	66L x 72W	\$3,309	
DH6678P-7	66L x 78W	\$3,344	
DH7172P-7	71L x 72W	\$3,354	
DH7178P-14	71L x 78W	\$3,390	
DH7178P-13	71L x 78W	\$3,407	
DH7184P-7	71L x 84W	\$3,442	



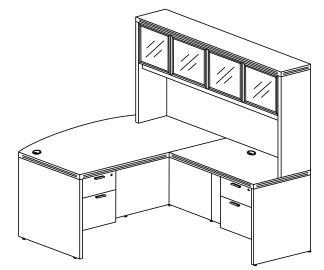
REVERSIBLE BOW FRONT L-DESK WOOD HUTCH

3,441
3,476
7



REVERSIBLE L-DESK WITH GLASS DOOR HUTCH =

PRODUCT CODE		LIST PRICE
DH6672P-8	66L x 72W	\$3,872
DH6678P-8	66L x 78W	\$3,908
DH7172P-8	71L x 72W	\$3,918
DH7178P-16	71L x 78W	\$3,953
DH7178P-15	71L x 78W	\$3,970
DH7184P-8	71L x 84W	\$4,006

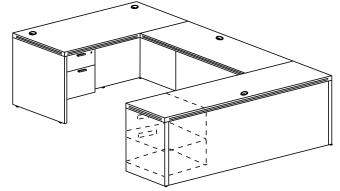


REVERSIBLE BOW FRONT L-DESK GLASS HUTCH

PRODUCT CODE	
71L x78W	\$4,004
71L x 84W	\$4,040
	71L x78W

KAI LAMINATE

L-SHAPED DESKS



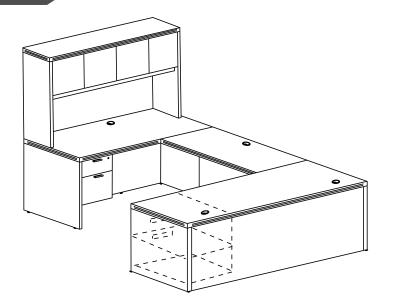
REVERSIBLE U-DESK WITH DOUBLE SUSPENDED PEDESTALS

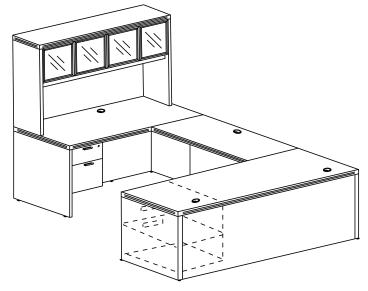
NENT DEPT k 30.25 ge 23.75 ge 23.75 ge 23.75 ge 23.75 ge 23.75 ge 22 k 30.25 ge 23.75 ge 23.75 ge 23.75 ge 23.75 ge 23.75 ge 22 k 30.25 ge 22 k 30.25 ge 23.75	666.25 42 666.25 15.5 666.25 48 666.25 48 666.25 15.5 15.5 15.5 5 71 6 42	29 29 29 20 20 20 29 29	T WEIGHT 115 58 101 40 40 115 59 101 40 40 115 58 101 40 40	LIST PRICE \$2,320 \$2,346 \$2,460
ge 23.75 nza 23.75 e Ped 22 k 30.25 nza 23.75 e Ped 22 e Ped 23.75 e Ped 22 k 30.25 e Ped 22 k 30.25 ge 23.75	42 666.25 15.5 666.25 48 666.25 15.5 15.5 5 71 5 42 5 71	29 20 20 29 29 29 29 20 20 20 20 20 20 20 20 29	58 101 40 40 115 59 101 40 40 40 115 58 101	\$2,346
nza 23.75 2 Ped 22 k 30.25 ge 23.75 nza 23.75 2 Ped 22 k 30.25 2 A 23.75 2 Ped 22 k 30.25 2 A 23.75 2 Ped 22 k 30.25 2 A 23.75 2	666.25 15.5 666.25 48 666.25 15.5 15.5 571 642 571	29 20 29 29 29 29 20 20 20 20 20 20 20 20 29	101 40 115 59 101 40 115 58 101	
e Ped 22 k 30.25 ge 23.75 nza 23.75 e Ped 22 k 30.21 ge 23.75 nza 23.75 nza 23.75 nza 23.75 nza 23.75	15.5 15.5 666.25 48 666.25 15.5 15.5 5 71 5 42 5 71	20 20 29 29 29 20 20 20 20 20 29 29	40 40 115 59 101 40 40 115 58 101	
e Ped 22 k 30.25 ge 23.75 nza 23.75 e Ped 22 k 30.25 ge 23.75 nza 23.75	15.5 66.25 48 66.25 15.5 15.5 5 71 5 42 5 71	20 29 29 20 20 20 20 29 29 29	40 115 59 101 40 40 115 58 101	
k 30.25 ge 23.75 nza 23.75 e Ped 22 e Ped 22 k 30.25 ge 23.75 nza 23.75	66.25 48 66.25 15.5 15.5 5 71 6 42 5 71	29 29 20 20 20 20 29 29 29	115 59 101 40 40 115 58 101	
ge 23.75 nza 23.75 e Ped 22 e Ped 22 k 30.2 ge 23.75 nza 23.75	48 66.25 15.5 571 542 571	29 29 20 20 29 29 29	59 101 40 115 58 101	
nza 23.75 2 Ped 22 2 Ped 22 k 30.25 ge 23.75 nza 23.75	66.25 15.5 15.5 5 71 5 42 5 71	29 20 20 29 29 29	101 40 40 115 58 101	\$2,460
e Ped 22 e Ped 22 k 30.2 ge 23.75 nza 23.75	15.5 15.5 5 71 5 42 5 71	20 20 29 29 29	40 40 115 58 101	\$2,460
e Ped 22 k 30.2! ge 23.75 nza 23.75	15.5 5 71 5 42 5 71	20 29 29 29	40 115 58 101	\$2,460
k 30.2 ge 23.75 nza 23.75	5 71 5 42 5 71	29 29 29	115 58 101	\$2,460
ge 23.75 nza 23.75	5 42 5 71	29 29	58 101	\$2,460
nza 23.75	5 71	29	101	
e Ped 22	15.5	20	40	
e Ped 22	15.5	20	40	
k 30.2	5 71	29	137	\$2,407
ge 23.75	5 48	29	59	
nza 23.7!	5 71	29	101	
e Ped 22	15.5	20	40	
e Ped 22	15.5	20	40	
k 35.75	5 71	29	137	\$2,435
ge 23.7	5 42	29	58	
nza 23.7!	5 71	29	101	
e Ped 22	15.5	20	40	
	15.5	20	40	
e Ped 22	5 71	29	137	\$2,460
		29		÷2,100
sk 35.7	5 48			
sk 35.7 ge 23.7		29	101	
sk 35.7 ge 23.7	5 71		101 40	
	sk 35.75	sk 35.75 71	sk 35.75 71 29 ge 23.75 48 29	sk 35.75 71 29 137 ge 23.75 48 29 59

KAI LAMINATE

U-SHAPED DESKS

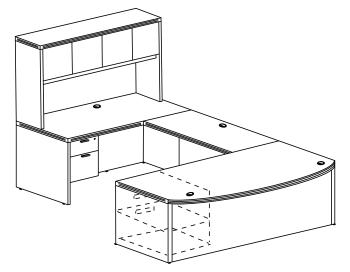
ADD AN OPEN HUTCH TO U-DESK SUSPENDED PEDESTAL CONFIGURATIONS WITH 2 DOOR KITS (4 DOORS)





REVERSIBLE U-DESK WITH WOOD DOOR HUTCH

PRODUCT CODE		LIST PRICE
UDH6696P-1	66L x 96W	\$3,387
UDH66102P-1	66L x 102W	\$3,413
UDH7196P-1	71L x 96W	\$3,493
UDH71102P-7	71L x 102W	\$3,518
UDH71102P-1	71L x 102W	\$3,546
UDH71108P-1	71L x 108W	\$3,571

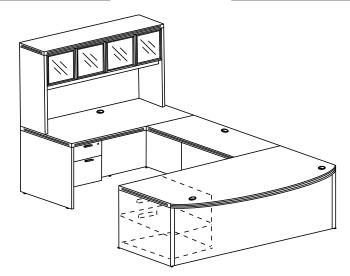


REVERSIBLE BOW FRONT U-DESK WOOD HUTCH

PRODUCT CODE	LIST PRICE
UBDH71102P-1 71L x 102W	\$3,580
UBDH71108P-1 71L x 108W	\$3,605

- REVERSIBLE U-DESK WITH GLASS DOOR HUTCH

PRODUCT COD	DE	LIST PRICE
UDH6696P-2	66L x 96W	\$3,959
UDH66102P-2	66L x 102W	\$3,985
UDH7196P-2	71L x 96W	\$4,056
UDH71102P-8	71L x 102W	\$4,081
UDH71102P-2	71L x 102W	\$4,056
UDH71108P-2	71L x 108W	\$4,134

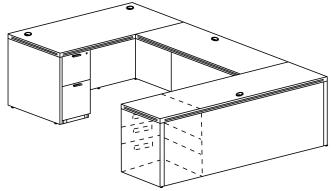


REVERSIBLE BOW FRONT U-DESK GLASS HUTCH -

PRODUCT CODE	LIST PRICE
UBDH71102P-2 71L x 102W	\$4,143
UBDH71108P-2 71L x 108W	\$4,168

KAI LAMINATE

L-SHAPED DESKS

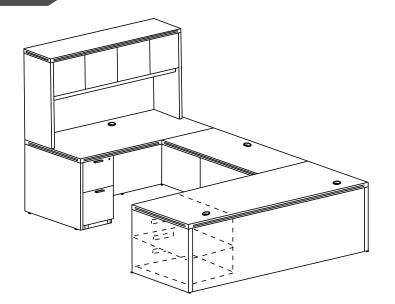


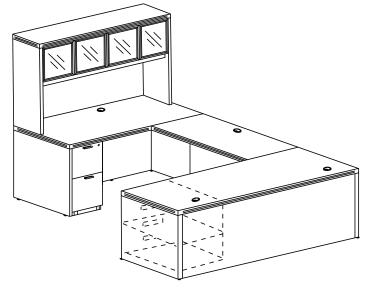
REVERSIBLE U-DESK WITH DOUBLE FULL PEDESTALS

PRODUCT CODE	COMPONENT	DEPTH	WIDTH	HEIGHT	WEIGHT	LIST PRICE
UD6696P-2	Desk	30.25	66.25	29	115	\$2,692
	Bridge	23.75	42	29	58	
	Credenza	23.75	66.25	29	101	
	Box/Box/File Ped	22	15.5	28	62	
	File/File Ped	22	15.5	28	61	
UD66102P-2	Desk	30.25	66.25	29	115	\$2,717
	Bridge	23.75	48	29	59	
	Credenza	23.75	66.25	29	101	
	Box/Box/File Ped	22	15.5	28	62	
	File/File Ped	22	15.5	28	61	
UD7196P-2	Desk	30.25	71	29	115	\$2,832
	Bridge	23.75	42	29	58	
	Credenza	23.75	71	29	101	
	Box/Box/File Ped	22	15.5	28	62	
	File/File Ped	22	15.5	28	61	
UD71102P-5	Desk	30.25	71	29	137	\$2,779
	Bridge	23.75	48	29	59	
	Credenza	23.75	71	29	101	
	Box/Box/File Ped	22	15.5	28	62	
	File/File Ped	22	15.5	28	61	
UD71102P-2	Desk	35.75	71	29	137	\$2,807
	Bridge	23.75	42	29	58	
	Credenza	23.75	71	29	101	
	Box/Box/File Ped	22	15.5	28	61	
	File/File Ped	22	15.5	28	62	
UD71108P-2	Desk	35.75	71	29	137	\$2,832
	Bridge	23.75	48	29	59	
	Credenza	23.75	71	29	101	
	Box/Box/File Ped	22	15.5	28	62	
	File/File Ped	22	15.5	28	61	



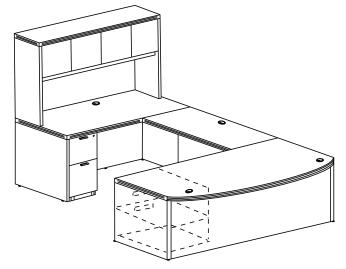
ADD AN OPEN HUTCH TO U-DESK FULL PEDESTAL CONFIGURATIONS WITH 2 DOOR KITS (4 DOORS)





REVERSIBLE U-DESK WITH WOOD DOOR HUTCH

PRODUCT COI	DE	LIST PRICE
UDH6696P-3	66L x 96W	\$3,759
UDH66102P-3	66L x 102W	\$3,784
UDH7196P-3	71L x 96W	\$3,865
UDH71102P-9	71L x 102W	\$3,865
UDH71102P-3	71L x 102W	\$3,918
UDH71108P-3	71L x 108W	\$3,943

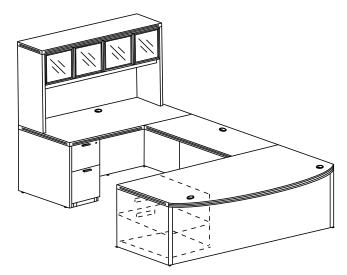


REVERSIBLE BOW FRONT U-DESK WOOD HUTCH

PRODUCT CODE	LIST PRICE
UBDH71102P-3 71L x 102W	\$3,952
UBDH71108P-3 71L x 108W	\$3,977

- REVERSIBLE U-DESK WITH GLASS DOOR HUTCH

PRODUCT COD	E	LIST PRICE
UDH6696P-4	66L x 96W	\$4,331
UDH66102P-4	66L x 102W	\$4,356
UDH7196P-4	71L x 96W	\$4,428
UDH71102P-10	71L x 102W	\$4,453
UDH71102P-4	71L x 102W	\$4,481
UDH71108P-4	71L x 108W	\$4,506

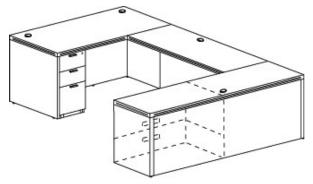


REVERSIBLE BOW FRONT U-DESK GLASS HUTCH -

PRODUCT CODE	LIST PRICE
UBDH71102P-4 71L x 102W	\$4,515
UBDH71108P-4 71L x 108W	\$4,540

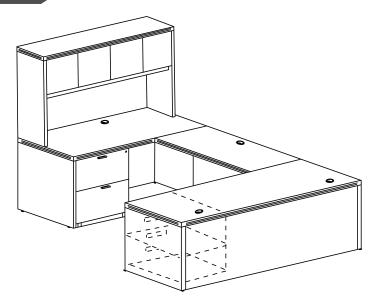
KAI LAMINATE

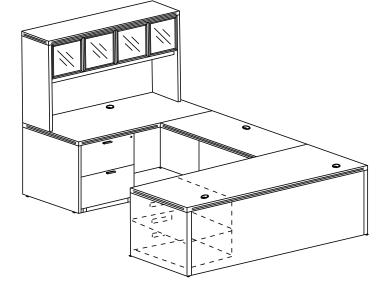
L-SHAPED DESKS



REVERSIBLE U-DESK WITH FULL PEDESTAL AND LATERAL FILE COMPONENT DEPTH WIDTH HEIGHT WEIGHT LIST PRICE **PRODUCT CODE** UD6696P-3 Desk 30.25 66.25 29 115 \$3,112 Bridge 23.75 42 29 58 Credenza 23.75 66.25 29 101 Box/Box/File Ped 22 15.5 28 62 Lateral File 22.5 30.5 29 108 UD66102P-3 Desk 30.25 66.25 29 115 \$3,138 Bridge 23.75 48 29 59 Credenza 23.75 66.25 29 101 Box/Box/File Ped 22 15.5 28 62 Lateral File 22.5 30.5 29 108 UD7196P-3 Desk 30.25 71 29 115 \$3,174 Bridae 23.75 42 29 58 Credenza 23.75 71 29 101 Box/Box/File Ped 22 15.5 28 62 Lateral File 22.5 30.5 29 108 UD71102P-6 Desk 30.25 71 29 137 \$3,199 Bridge 23.75 59 48 29 Credenza 23.75 71 29 101 Box/Box/File Ped 22 15.5 28 62 Lateral File 22.5 30.5 29 108 UD71102P-3 Desk 35.75 71 29 137 \$3,227 Bridge 23.75 42 29 58 Credenza 23.75 71 29 101 Box/Box/File Ped 22 15.5 28 61 Lateral File 22.5 30.5 29 108 UD71108P-3 Desk 35.75 71 29 137 \$3,252 Bridge 23.75 59 48 29 Credenza 23.75 71 29 101 Box/Box/File Ped 22 15.5 28 62 Lateral File 22.5 30.5 29 108

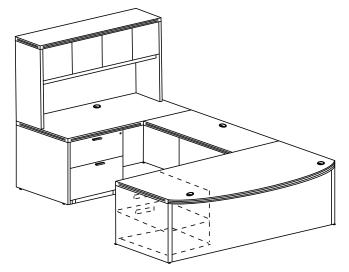
ADD AN OPEN HUTCH TO U-DESK FULL PEDESTAL AND LATERAL FILE CONFIGURATIONS WITH 2 DOOR KITS (4 DOORS)





- REVERSIBLE U-DESK WITH WOOD DOOR HUTCH

PRODUCT CO	DE	LIST PRICE
UDH6696P-5	66L x 96W	\$4,179
UDH66102P-5	66L x 102W	\$4,205
UDH7196P-5	71L x 96W	\$4,285
UDH71102P-11	71L x 102W	\$4,310
UDH71102P-5	71L x 102W	\$4,338
UDH71108P-5	71L x 108W	\$4,363

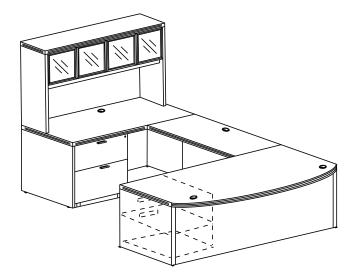


REVERSIBLE BOW FRONT U-DESK WOOD HUTCH

PRODUCT CODE	LIST PRICE
UBDH71102P-5 71L x 102W	\$4,372
UBDH71108P-5 71L x 108W	\$4,397

- REVERSIBLE U-DESK WITH GLASS DOOR HUTCH

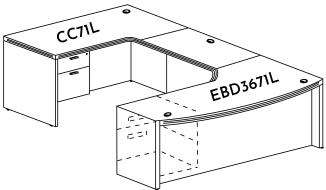
PRODUCT COD	DE	LIST PRICE
UDH6696P-6	66L x 96W	\$4,751
UDH66102P-6	66L x 102W	\$4,777
UDH7196P-6	71L x 96W	\$4,848
UDH71102P-12	71L x 102W	\$4,873
UDH71102P-6	71L x 102W	\$4,901
UDH71108P-6	71L x 108W	\$4,926



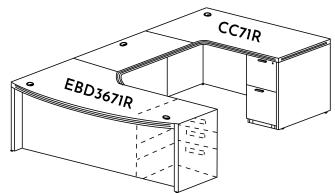
REVERSIBLE BOW FRONT U-DESK GLASS HUTCH -

PRODUCT CODE	LIST PRICE
UBDH71102P-6 71L x 102W	\$4,935
UBDH71108P-6 71L x 108W	\$4,960

KAI LAMINATE



EXAMPLE: Left Handed Unit with Double Suspended



EXAMPLE: Right Handed Unit with Double Full Pedestals

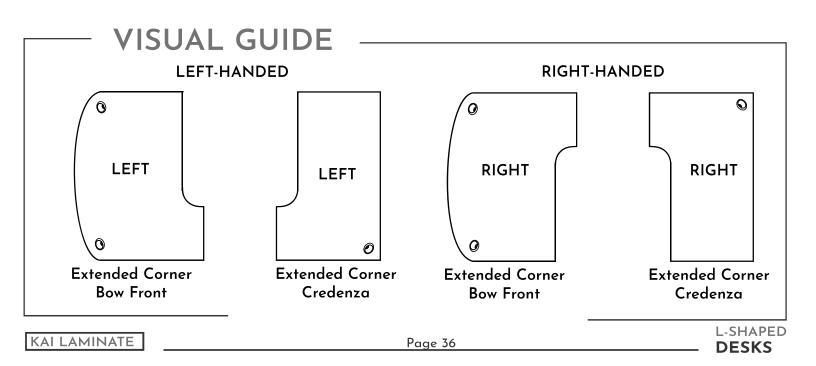
Extended Corner U-Desk Builds

DOUBLE SUSPENDED PEDESTALS

PRODUCT CODE	=	LIST PRICE
UEBD71114P-1R	71L x 114W	\$2,907
UEBD71114P-1L	71L x 114W	\$2,907
UEBD71120P-1R	71L x 120W	\$2,907
UEBD71120P-1L	71L x 120W	\$2,907
UEBD71126P-1R	71L x 126W	\$2,932
UEBD71126P-1L	71L x 126W	\$2,932

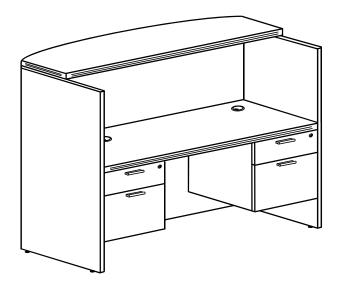
- DOUBLE FULL PEDESTALS -

	SIAES	
PRODUCT CODE		LIST PRICE
UEBD71114P-2R	71L x 114W	\$3,278
UEBD71114P-2L	71L x 114W	\$3,278
UEBD71120P-2R	71L x 120W	\$3,278
UEBD71120P-2L	71L x 120W	\$3,278
UEBD71126P-2R	71L x 126W	\$3,304
UEBD71126P-2L	71L x 126W	\$3,304



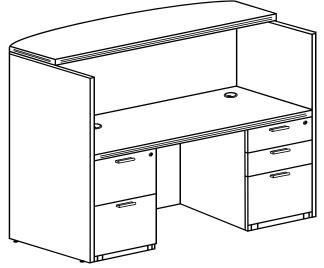
5

.ESP Espresso .MAHO Mahogany .WHT Matte White .SG Samoa Gray .WN Walnut



RECEPTION DESK WITH DOUBLE SUSPENDED PEDESTALS

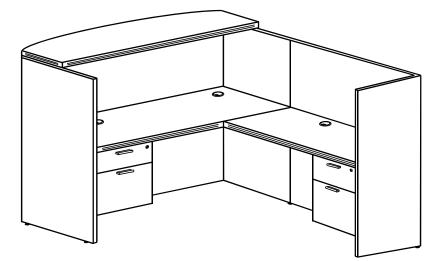
PRODUCT CODE	COMPONENT	DEPTH	WIDTH	HEIGHT	WEIGHT	LIST PRICE
RD3071P-1	Desk	30-36	71	29-42	201	\$1,885
	Box/File Ped	22	15.5	20	40	
	Box/File Ped	22	15.5	20	40	



RECEPTION DESK WITH DOUBLE FULL PEDESTALS

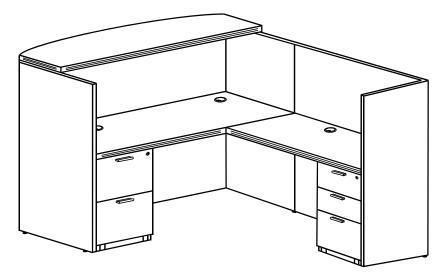
PRODUCT CODE	COMPONENT	DEPTH	WIDTH	HEIGHT	WEIGHT	LIST PRICE
RD3071P-2	Desk	30-36	71	29-42	201	\$2,257
	Box/Box/File Ped	22	15.5	28	62	
	File/File Ped	22	15.5	28	61	
						RECEPTIO

DESKS



RECEPTION L-DESK WITH DOUBLE SUSPENDED PEDESTALS

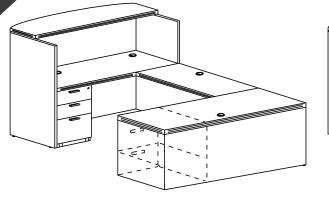
PRODUCT CODE	COMPONENT	DEPTH	WIDTH	HEIGHT	WEIGHT	LIST PRICE
RD7172P-1	Desk	30-36	71	29-42	201	\$2,413
	Return	23.75	42	29-42	84	
	Box/File Ped	22	15.5	20	40	
	Box/File Ped	22	15.5	20	40	

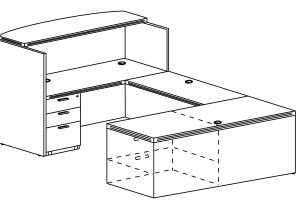


RECEPTION L-DESK WITH DOUBLE FULL PEDESTALS -

PRODUCT CODE	COMPONENT	DEPTH	WIDTH	HEIGHT	WEIGHT	LIST PRICE
RD7172P-2	Desk	30-36	71	29-42	201	\$2,785
	Return	23.75	42	29-42	84	
	Box/Box/File Ped	22	15.5	28	62	
	File/File Ped	22	15.5	28	61	
AI LAMINATE		Page	38			RECEPTIO DESKS

.ESP Espresso .MAHO Mahogany .WHT Matte White .SG Samoa Gray .WN Walnut





RECEPTION

DESKS

RECEPTION U-DESK WITH DOUBLE FULL PEDESTALS

RICE
46
72

— RECEPTION U-DESK WITH FULL PEDESTAL AND LATERAL FILE —

PRODUCT CODE	COMPONENT	DEPTH	WIDTH	HEIGHT	WEIGHT	LIST PRICE
URD7196P-2	Desk	30-36	71	29-42	201	\$3,567
	Bridge	23.75	42	29	58	
	Credenza	23.75	71	29	101	
	Box/Box/File Ped	22	15.5	28	62	
	Lateral File	22.5	30.5	28	108	
URD71102P-2	Desk	30-36	71	29-42	201	\$3,592
	Bridge	23.75	48	29	58	
	Credenza	23.75	71	29	101	
	Box/Box/File Ped	22	15.5	28	62	
	Lateral File	22.5	30.5	29	108	

i Rize H	eight Adj	stable C	
.ESP Espresso .MAHO Mahog	any .SG Samoa Gray	.WHT Matte White	.WN Walnut .BLK Black
K-268 Straig	ght Base ——		
Max Load Capacity:	220lbs	.BLK	BLACK BASE
Speed:	32mm/s	.SLV	SILVER BASE WHITE BASE
Power Type:	100V-240V	.WHT	
Decibel:	<50dB	Compatible Ko	ai Laminate Tops
Stroke:	19.3″	WS2448	24" x 48"
Height Range:	27.2″-46.5″	WS2460	24″ x 60″
Recommended Tabletop:	47.2″-78.7″ (WIDTH)	WS3048	30" x 48"
	23.6"-31.5" (DEPTH)	WS3060 WS3072	30" x 60" 30" x 72"
			JU X / Z
	T ADJUSTABLE STRAIGHT BA		PRICE
K-268	23.6 43.3-66.9		,040
			HEIGHT
IRIZE	Page 40)	ADJUSTABLE

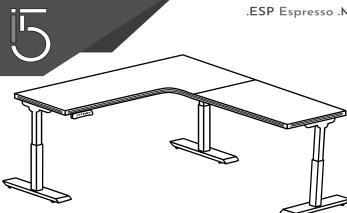
ESP .ESP	Espresso .MAHO Mo		IT Matte Wh	 Se Uli An 3 F Sn 	ven Button tra Quiet oti-Collison Programma	Remote Sensor able Presets Precise Lift
HEIGHT ADJUST	ABLE BLACK BA	SE WITH	FLUTED	TOP NO	GROMME	ET]
PRODUCT CODE	COMPONENT	DEPTH	WIDTH	HEIGHT	WEIGHT	LIST PRICE
IB3060 F.NG	Straight Base	23.6	43.5-66.9	27.2-46.5	77	\$1,399
	WS3060	30	60	1	41.75	
IB3072F.NG	Straight Base	23.6	43.5-66.9	27.2-46.5	77	\$1,470
	WS3072	30	72	1	50	

HEIGHT ADJUSTABLE SILVER BASE WITH FLUTED TOP NO GROMMET							
PRODUCT CODE	COMPONENT	DEPTH	WIDTH	HEIGHT	WEIGHT	LIST PRICE	
IS3060F.NG	Straight Base	23.6	43.5-66.9	27.2-46.5	77	\$1,399	
	WS3060	30	60	1	41.75		
IS3072F.NG	Straight Base	23.6	43.5-66.9	27.2-46.5	77	\$1,470	
	WS3072	30	72	1	50		

HEIGHT ADJUST	ABLE WHITE BA	SE WITH	FLUTED	TOP NO	GROMME	ET
PRODUCT CODE	COMPONENT	DEPTH	WIDTH	HEIGHT	WEIGHT	LIST PRICE
IW3060F.NG	Straight Base	23.6	43.5-66.9	27.2-46.5	77	\$1,399
	WS3060	30	60	1	41.75	
IW3072F.NG	Straight Base	23.6	43.5-66.9	27.2-46.5	77	\$1,470
	WS3072	30	72	1	50	
IRIZE		Page 41				HEIGHT ADJUSTABLE

	Mahogany .SG Samoa Gr	Able Collection
Max Load Capacity:	330lbs/150kg	.BLK BLACK BASE
Speed:	32mm/s	.SLV SILVER BASE
Power Type:	100V-240V	WHT WHITE BASE
Decibel:	<50dB	Compatible Kai Laminate Tops
Stroke:	19.3″	WS2424 24" x 24"
Height Range:	27.2"-46.5"	WS2436 24" x 36"
Recommended Tabletop:	MAIN 47.2 [°] -78.7 [°] (WIDTH) VICE 51.2 [°] -70.9 [°] (WIDTH) 23.6 [°] -31.5 [°] (DEPTH)	WS2442 24" x 42" WSEC2460 24-36" x 60" WSEC2472 24-36" x 72"
HEIGH PRODUCT (K-240L	IT ADJUSTABLE L-BASE	GHT WEIGHT LIST PRICE

.ESP Espresso .MAHO Mahogany .WHT Matte White .SG Samoa Gray .WN Walnut



- Seven Button Remote
- Ultra Quiet
- Anti-Collison Sensor
- 3 Programmable Presets
- Smooth and Precise Lift
- Time Reminders

— HEIGHT ADJUSTABLE BLACK L-BASE WITH FLUTED TOP NO GROMMET –

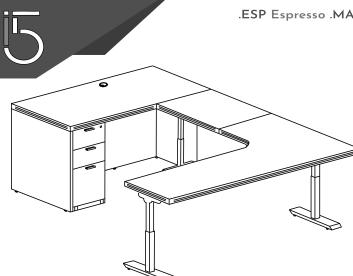
PRODUCT CODE	COMPONENT	DEPTH	WIDTH	HEIGHT	WEIGHT	LIST PRICE
IB6060F.NG	L-Base	23.6-31.5	57.2-78.7	27.2-46.5	107	\$2,336
	WSEC2460	24-36	60	1	55.5	
	WS2424	24	24	1	13.5	
IB7172F.NG	L-Base	23.6-31.5	57.2-78.7	27.2-46.5	107	\$2,446
	WSEC2472	24-36	72	1	60.25	
	WS2436	24	36	1	20	

HEIGHT ADJUSTABLE SILVER L-BASE WITH FLUTED TOP NO GROMMET

PRODUCT CODE	COMPONENT	DEPTH	WIDTH	HEIGHT	WEIGHT	LIST PRICE
IS6060F.NG	L-Base	23.6-31.5	57.2-78.7	27.2-46.5	107	\$2,336
	WSEC2460	24-36	60	1	55.5	
	WS2424	24	24	1	13.5	
IS7172F.NG	L-Base	23.6-31.5	57.2-78.7	27.2-46.5	107	\$2,446
	WSEC2472	24-36	72	1	60.25	
	WS2436	24	36	1	20	

HEIGHT ADJUSTABLE WHITE L-BASE WITH FLUTED TOP NO GROMMET

PRODUCT COD	E COMPONENT	DEPTH	WIDTH	HEIGHT	WEIGHT	LIST PRICE
IW6060F.N	G L-Base	23.6-31.5	57.2-78.7	27.2-46.5	107	\$2,336
	WSEC2460	24-36	60	1	55.5	
	WS2424	24	24	1	13.5	
IW7172	L-Base	23.6-31.5	57.2-78.7	27.2-46.5	107	\$2,446
	WSEC2472	24-36	72	1	60.25	
	WS2436	24	36	1	20	
IRIZE		Page 43	1			HEIGHT ADJUSTABL



- Seven Button Remote
- Ultra Quiet
- Anti-Collison Sensor
- 3 Programmable Presets
- Smooth and Precise Lift
- Time Reminders
- Kai Credenza
- Box/Box/File Pedestal
- Grommet for data and power protection

KAI + IRIZE U-DESK WITH SINGLE FULL PEDESTAL AND BLACK BASE									
PRODUCT CODE	COMPONENT	DEPTH	WIDTH	HEIGHT	WEIGHT	LIST PRICE			
IKBU7196P-5	Black L-Base	23.6-31.5	57.2-78.7	27.2-46.5	107	\$3,692			
	WSEC2472	24-36	72	1	60.25				
	WS2436	24	36	1	20				
	C2471	23.75	71	29	101				
	Box/Box/File	22	15.5	28	62				

KAI + IRIZE U-DESK WITH SINGLE FULL PEDESTAL AND SILVER BASE

PRODUCT CODE	COMPONENT	DEPTH	WIDTH	HEIGHT	WEIGHT	LIST PRICE
IKSU7196P-5	Silver L-Base	23.6-31.5	57.2-78.7	27.2-46.5	107	\$3,692
	WSEC2472	24-36	72	1	60.25	
	WS2436	24	36	1	20	
	C2471	23.75	71	29	101	
	Box/Box/File	22	15.5	28	62	

KAI + IRIZE U-DESK WITH SINGLE FULL PEDESTAL AND WHITE BASE -

PRODUCT CODE	COMPONENT	DEPTH	WIDTH	HEIGHT	WEIGHT	LIST PRICE
IKWU7196P-5	White L-Base	23.6-31.5	57.2-78.7	27.2-46.5	107	\$3,692
	WSEC2472	24-36	72	1	60.25	
	WS2436	24	36	1	20	
	C2471	23.75	71	29	101	
	Box/Box/File	22	15.5	28	62	



- Seven Button Remote
- Ultra Quiet
- Anti-Collison Sensor
- 3 Programmable Presets
- Smooth and Precise Lift
- Time Reminders
- Kai Credenza
- Open Hutch with 2 Door Kits
- Box/Box/File Pedestal
- Grommet for data and power protection

HEIGHT

ADJUSTABLE

— KAI + IRIZE U-DESK WITH SINGLE FULL PEDESTAL, WOOD HUTCH AND BLACK BASE —

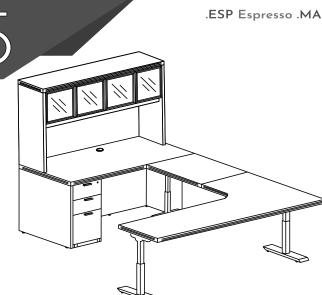
PRODUCT CODE	COMPONENT	DEPTH	WIDTH	HEIGHT	WEIGHT	LIST PRICE
IKBUH7196P-5	Black L-Base	23.6-31.5	57.2-78.7	27.2-46.5	107	\$4,741
	WSEC2472	24-36	72	1	60.25	
	WS2436	24	36	1	20	
	C2471	23.75	71	29	101	
	Box/Box/File	22	15.5	28	62	
	Open Hutch	16	73	40	124	
	Wood Door Pair	.63	17	15.13	9	
	Wood Door Pair	.63	17	15.13	9	

- KAI + IRIZE U-DESK WITH SINGLE FULL PEDESTAL, WOOD HUTCH AND SILVER BASE

PRODUCT CODE	COMPONENT	DEPTH	WIDTH	HEIGHT	WEIGHT	LIST PRICE
IKSUH7196P-5	Silver L-Base	23.6-31.5	57.2-78.7	27.2-46.5	107	\$4,741
	WSEC2472	24-36	72	1	60.25	
	WS2436	24	36	1	20	
	C2471	23.75	71	29	101	
	Box/Box/File	22	15.5	28	62	
	Open Hutch	16	73	40	124	
	Wood Door Pair	.63	17	15.13	9	
	Wood Door Pair	.63	17	15.13	9	

— KAI + IRIZE U-DESK WITH SINGLE FULL PEDESTAL, WOOD HUTCH AND WHITE BASE —

PRODUCT CODE	COMPONENT	DEPTH	WIDTH	HEIGHT	WEIGHT	LIST PRICE
IKWUH7196P-5	White L-Base	23.6-31.5	57.2-78.7	27.2-46.5	107	\$4,741
	WSEC2472	24-36	72	1	60.25	
	WS2436	24	36	1	20	
	C2471	23.75	71	29	101	
	Box/Box/File	22	15.5	28	62	
	Open Hutch	16	73	40	124	
	Wood Door Pair	.63	17	15.13	9	
	Wood Door Pair	.63	17	15.13	9	



- Seven Button Remote
- Ultra Quiet
- Anti-Collison Sensor
- 3 Programmable Presets
- Smooth and Precise Lift
- Time Reminders
- Kai Credenza
- Open Hutch with 2 Door Kits
- Box/Box/File Pedestal
- Grommet for data and power protection

HEIGHT

ADJUSTABLE

– KAI + IRIZE U-DESK WITH SINGLE FULL PEDESTAL, GLASS HUTCH AND BLACK BASE –

PRODUCT CODE	COMPONENT	DEPTH	WIDTH	HEIGHT	WEIGHT	LIST PRICE
IKBUH7196P-6	Black L-Base	23.6-31.5	57.2-78.7	27.2-46.5	107	\$5,305
	WSEC2472	24-36	72	1	60.25	
	WS2436	24	36	1	20	
	C2471	23.75	71	29	101	
	Box/Box/File	22	15.5	28	62	
	Open Hutch	16	73	40	124	
	Glass Door Pair	.75	17	15.13	10	
	Glass Door Pair	.75	17	15.13	10	

– KAI + IRIZE U-DESK WITH SINGLE FULL PEDESTAL, GLASS HUTCH AND SILVER BASE –

PRODUCT CODE	COMPONENT	DEPTH	WIDTH	HEIGHT	WEIGHT	LIST PRICE
IKSUH7196P-6	Silver L-Base	23.6-31.5	57.2-78.7	27.2-46.5	107	\$5,305
	WSEC2472	24-36	72	1	60.25	
	WS2436	24	36	1	20	
	C2471	23.75	71	29	101	
	Box/Box/File	22	15.5	28	62	
	Open Hutch	16	73	40	124	
	Glass Door Pair	.75	17	15.13	10	
	Glass Door Pair	.75	17	15.13	10	

— KAI + IRIZE U-DESK WITH SINGLE FULL PEDESTAL, GLASS HUTCH AND WHITE BASE –

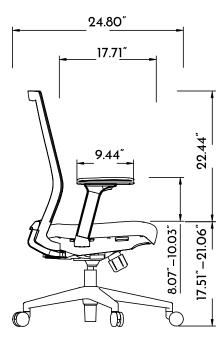
PRODUCT CODE	COMPONENT	DEPTH	WIDTH	HEIGHT	WEIGHT	LIST PRICE
IKWUH7196P-6	White L-Base	23.6-31.5	57.2-78.7	27.2-46.5	107	\$5,305
	WSEC2472	24-36	72	1	60.25	
	WS2436	24	36	1	20	
	C2471	23.75	71	29	101	
	Box/Box/File	22	15.5	28	62	
	Open Hutch	16	73	40	124	
	Glass Door Pair	.75	17	15.13	10	
	Glass Door Pair	.75	17	15.13	10	

NOVA

FEATURE LIST

- Mesh back / Fabric Seat
- 3D Polyurethane Armrests
- Adjustable Lumbar Support
- Back tilt 133 degrees
- 3 Angle Tilt-Lock Mechanism
- Molded Foam Seat Cushion
- Seat Depth Adjustment
- Class 3 Gas Lift
- Nylon Base
- Polyurethane Casters
- BIFMA / ANSI Certified
- Weight Capacity: 300lbs

Martindale Wear Resistance 6000 times without fluffing 30000 times without holes

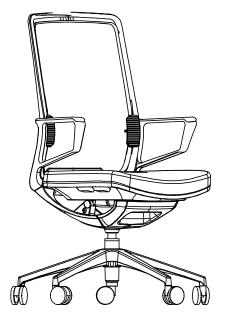




GRA^VITY CONFERENCE



Mesh Edition



CRAVITY CONFERENCE CHAIR

Leather Edition

FEATURE LIST

- Fixed Aluminum Arms
- Multi-Function Mechanism
- Back Tilt 125 Degree
- 3 Angle Tilt Lock
- Molded Foam Seat Cushion
- Seat Depth Adjustment
- Class-4 Gas Lift
- 350MM Aluminum Base
- Polyurethane Casters
- BIFMA / ANSI Certified
- Weight Capacity: 300lbs

	GRAVITY CONFERENCE CHAIR							
PRODUCT CODE	DESCRIPTION	DEPTH	WIDTH	HEIGHT	WEIGHT	LIST PRICE		
CC201A.B-BLK	Black Mesh, Black Seat	23.62	21.6	39.37-42.72	37	\$1129		
CC201A.BL-BLK	Black Leather, Black Seat	23.62	21.6	39.37-42.72	37	\$1211		
CC201A.GL-GRY	Gray Leather, Gray Seat	23.62	21.6	39.37-42.72	37	\$1211		



Durable Mesh Back Lumbar Support Adjustable 4D Arms Available in 4 Color Combinations Seat Depth Adjustment 4-Stage Mechanism Aluminum Base Weight Capacity: 300lbs

Mesh Options




GRAY



BLACK

Seat Options



GRAVITY	TASK	CHAIR

CRATTE TASK	CHAIR					
PRODUCT CODE	DESCRIPTION	DEPTH	WIDTH	HEIGHT	WEIGHT	LIST PRICE
TC201B.B-BLK	Black Mesh, Black Seat	20.47-22.24	24.40-25.98	38.38-42.32	41	\$882
TC201B.G-BLK	Gray Mesh, Black Seat	20.47-22.24	24.40-25.98	38.38-42.32	41	\$882
TC201B.B-GRY	Black Mesh, Gray Seat	20.47-22.24	24.40-25.98	38.38-42.32	41	\$882
TC201B.G-GRY	Gray Mesh, Gray Seat	20.47-22.24	24.40-25.98	38.38-42.32	41	\$882

SWITCH Nesting Chair



- Abrasion resistant
- Color that won't easily fade
- Weight Capacity: 275 lbs

